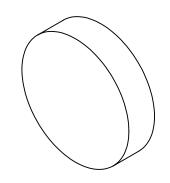
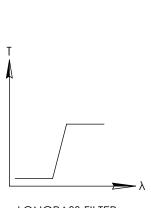
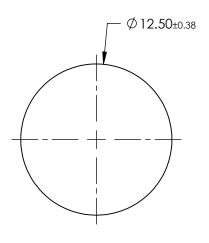
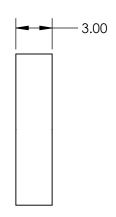
## FOR INFORMATION ONLY: DO NOT MANUFACTURE PARTS TO THIS DRAWING









LONGPASS	FILIER	

SPECIFICATIONS SUBJECT TO CHANGE WITHOUT NOTICE DIMENSIONS ARE FOR REFERENCE ONLY

REV. A	VALUE
SHAPE	PLANO
SPECTRAL TRANSMITTANCE $t_{\rm ip}$ (%)	93
PASSBAND LIMIT 1 $\lambda_{p1}$ (nm)	580
CUT-OFF POSITION $\lambda_c$ (nm)	515±6
STOPBAND LIMIT $\lambda_s$ (nm)	440
WAVELENGTH	VIS
BEVEL	PROTECTIVE AS NEEDED

		G	<b>Eamuna Optic</b>	S
THIRD ANGLE PROJECTION	$\phi$	TITLE	Ø12.5mm, SCHOTT OG-515 LONGPASS	FILTER
ALL DIMS IN	mm	DWG NO	54653	SHEET 1 OF 1