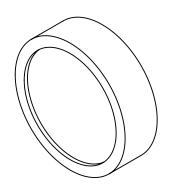
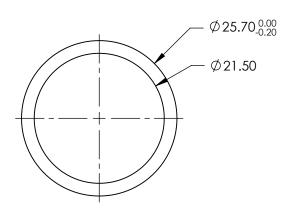
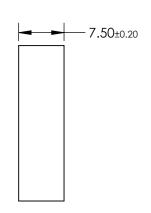
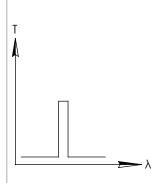
## FOR INFORMATION ONLY: DO NOT MANUFACTURE PARTS TO THIS DRAWING









**BANDPASS FILTER** 

REV. A	VALUE	
CENTER WAVELENGTH (CWL)	1550 ± 2nm	
FULL WIDTH HALF MAX (FWHM)	30 ± 2nm	
MINIMUM TRANSMISSION	70%	٦
BLOCKING	200 - 1800nm	7
SURFACE QUALITY	60-40	٦
CONSTRUCTION	MOUNTED IN BLACK ANODIZED RING	7
COATING TYPE	TRADITIONAL COATED	٦

SPECIFICATIONS SUBJECT TO CHANGE WITHOUT NOTICE DIMENSIONS ARE FOR REFERENCE ONLY

		B	<b>Edmund Optic</b>	S®
THIRD ANGLE PROJECTION		TITLE	Ø25.4mm, 1550nm x 30nm, BANDPASS	FILTER
ALL DIMS IN	mm	DWG NO	62864	SHEET 1 OF 1