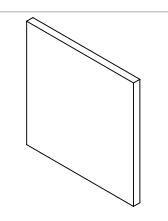
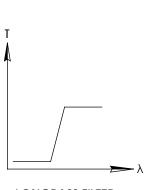
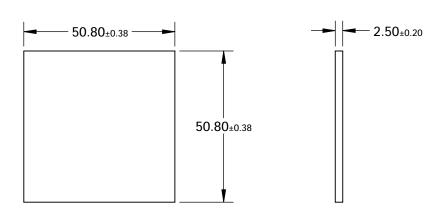
## FOR INFORMATION ONLY: DO NOT MANUFACTURE PARTS TO THIS DRAWING







LONGPASS FILTER

SPECIFICATIONS SUBJECT TO CHANGE WITHOUT NOTICE DIMENSIONS ARE FOR REFERENCE ONLY

REV. A	VALUE
SHAPE	PLANO
SPECTRAL TRANSMITTANCE t <sub>ip</sub> (%)	96
PASSBAND LIMIT 1 λ <sub>p1</sub> (nm)	610
CUT-OFF POSITION $\lambda_{c}$ (nm)	580±6
STOPBAND LIMIT $\lambda_s$ (nm)	538
WAVELENGTH	VIS
BEVEL	PROTECTIVE AS NEEDED

	Edmund Optics®
1	

THIRD ANGLE PROJECTION		TITLE	50.8 x 50.8mm, HOYA O-58 LONGPASS FILTER	
ALL DIMS IN	mm	DWG NO	66064	SHEET 1 OF 1