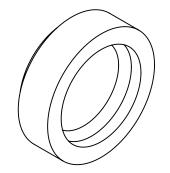
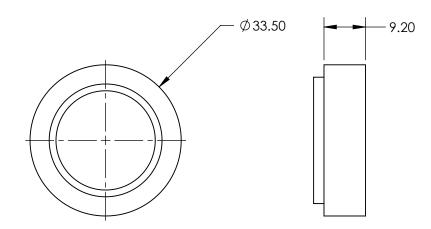
NOTES:

- SUBSTRATE
- 2. SURFACE S2 TO BE PARALLEL WITH SURFACE S1 TO WITHIN 5 arcsec
- FOR INFORMATION ONLY: PARTS TO THIS DRAWING

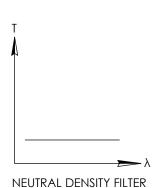


- 4. POWER, IRREGULARITY, AND SURFACE QUALITY SPECIFICATIONS APPLY ACROSS CLEAR APERTURE
- 5. ROHS COMPLIANT





ALL DIMS IN



SPECIFICATIONS SUBJECT TO CHANGE WITHOUT NOTICE DIMENSIONS ARE FOR REFERENCE ONLY

	\$1	S2
SHAPE	PLANO	PLANO
CLEAR APERTURE	22	22
COATING APERTURE	NON-REFLECTIVE ND	NON-REFLECTIVE ND
BEVEL	PROTECTIVE AS NEEDED	PROTECTIVE AS NEEDED

		Edmund Optics®
THIRD ANGLE PROJECTION	TITLE	M30.5 x 0.5, OD 2.5, 700 - 1200nm NON- REFLECTIVE ND FILTER
		CLIEFT

66747

DWG NO

M30.5 x 0.5, OD 2.5, 700 - 1200nm N REFLECTIVE ND FILTER	ON-
//7.17	SHEET

1 OF 1