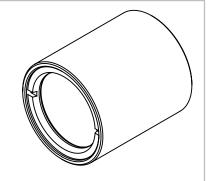
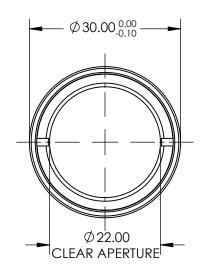
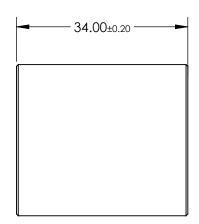
NOTES:

- 1. ELEMENT A: 45800
- 2. ELEMENT B: 45805







FOR INFORMATION ONLY:
DO NOT MANUFACTURE
PARTS TO THIS DRAWING

SPECIFICATIONS SUBJECT TO CHANGE WITHOUT NOTICE DIMENSIONS ARE FOR REFERENCE ONLY



THIRD ANGLE PROJECTION	HIRD ANGLE ROJECTION		1:2.14 WITH 35mm AND 75mm EFL ACHROMATS, NIR ACHROMATIC PAIR	
ALL DIMS IN	mm	DWG NO	47296	SHEET 1 OF 1